CGM Summary Report

ARIC ID: F100000

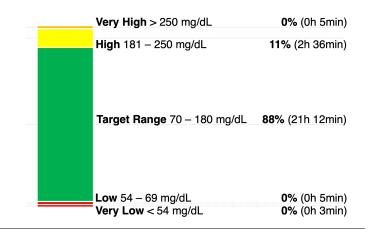
Date Range: March 29, 2023 - April 11, 2023 (13 Days)

Glucose Statistics and Targets

Time in Range

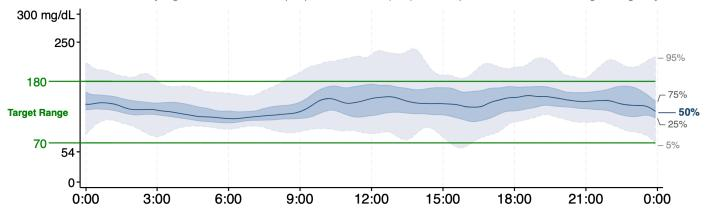
Ranges	Targets
Above 250 mg/dL	Less than 5% (1h 12min)
181 – 250 mg/dL	Less than 20% (4h 48min)
70 – 180 mg/dL	Greater than 70% (16h 48min)
54 – 69 mg/dL	Less than 3% (43min)
Below 54 mg/dL	Less than 1% (14min)

Average Glucose: 140.1 mg/dL Glucose Variability*: 22.8 %



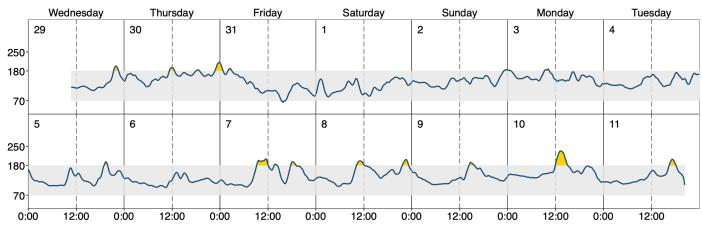
Average Glucose Profile

AGP is a summary of glucose values from the report period with median (50%) and other percentiles shown as if occuring in a single day.



Daily Glucose Profiles

Each daily profile represents a midnight to midnight period with the date displayed in the upper left corner



^{*}Defined as percent coefficient of variation (%CV); target is ≤ 36%